# Comparison of two newly introduced bone anchored hearing instruments in first-time users (Updated September 2010)

Steen Østergaard Olsen,
Henrik Glad & Lars Holme Nielsen
Research Laboratory
Department of Otorhinolaryngology, Head & Neck Surgery
University Hospital, Rigshospitalet

Copenhagen, Denmark

# RH experience 1989-March 2010

- 103 patients had surgery
  - 16 bilaterally
  - 53 females, 50 males
  - Median age at surgery: 9 years (range:2-16)

(Children, N=14)

Median age at surgery: 55 years (range:17-84)

(Adults, N=90)

# Background





- BP100 (Introduced 2009):
  - by Cochlear, the successor of the original Baha<sup>TM</sup> manufacturer
- Ponto Pro (Introduced 2009):
  - by Oticon Medical,
     subsidiary of hearing
     instrument manufacturer

	Cochlear Baha® BP100	Oticon Medical Ponto Pro
Fitting range	Average BC threshold ≤ 45 dB HL across 0.5, 1, 2 and 3 kHz	Average BC threshold < 45 dB HL across 0.5, 1, 2 and 3 kHz
ndications	Conductive and mixed losses, single-sided deafness	Conductive and mixed losses, single-sided deafness
learing device	Programmable, head worn	Programmable, head worn
ound processing	12 frequency channels	15 sound processing channels,
	10 channel frequency response shaping.	10 channel frequency response shaping.
	Output AGC	Output AGC
itting rationales	Proprietary Cochlear Baha® prescription rule for bone	Linear amplification for conductive losses, little compression for
	conduction. Wide-band Dynamic Range Compression	mixed losses (CR identical to NAL-NL1 prescription)
automatic adaptive multi-	Adaptive polar plot: Unlimited number of frequency bands.	Adaptive polar plot: 4 frequency bands.
and directional system	Automatic directionality changes between omni-directional and	Automatic directionality changes between surround (omni-
•	directional mode.	directional), split directionality and full directionality.
Jser presets	Up to 3 user-defined programs	Up to 4 user defined programs
•	Dedicated listening programs for music and noisy environments	
utomatic noise reduction	Based on modulation detection.	Based on modulation and speech detection.
eedback cancellation	Active Feedback Cancellation	No
Direct bone conduction	Yes, with the hearing device placed on implant.	No
easurements		
ompensation for	Position compensation system	Enhanced surround-mode (Front focus)
oudness of sounds from		, , ,
e rear		
ata Logging	Total use time	Total use time
	Programme use	Programme use
	Volume control use	Volume control use
		Listening environments
		Automatic feature logging
earning volume control	No	Yes
ind Noise Reduction	Gore-Tex membrane and sound processor design protects from	When wind noise is detected the sound is attenuated and
	wind-noise.	surround mode will automatically be selected
art-up delay	Yes	Yes
ute/stand-by function	Yes	Yes
ow battery warning	Visual indication	Beep indication
	Beep indication	
rect Audio Input	Europlug connector	Cochlear Baha plug
eft and right styles	Same style for left and right	Separate left and right styles
Colours	Champagne Blonde, Soft Black, Slate Grey, Chestnut Brown,	Chroma Beige, Mocca Brown, Diamond Black
	Glacier White, Piano Black	
	Personalized battery lid colours	
	Pediatric colours	
ser controls	One digital push button for volume up, another for volume down	Digital wheel for volume up/down and a push button for
	and a third push button for programme selection and for on/off.	programme shift and for mute.
	Key lock function (pediatrics)	
amper proof	Yes	No
Noisture resistant	Yes	No
	(Never wear in heavy rain, in the shower or when bathing)	(Always disconnect the sound processor before taking a shower
		bathing or swimming)
isual indicators	Yes	No
Sattery type	13	13
Veight (without battery)	14g	13,2 g
Size (exclusive coupling)	Square shaped, 30 x 21 x 12mm	Earshaped, Max: 33,6 x 21,4 x 11,5mm

# Aim of study

To investigate if there are differences in the user experienced benefit with the two new devices

### Test subjects

- 12 subjects were fitted with both devices
- First time users of bone anchored system
- 7 male, 5 female subjects
- Median age: 52 years
  - (range: 18-69 years)
- 11 unilateral, 1 bilateral fitting
- Median surgery-to-load period : 69 days
  - (range: 59-91 days)

# Hearing loss (N = 12 subjects)

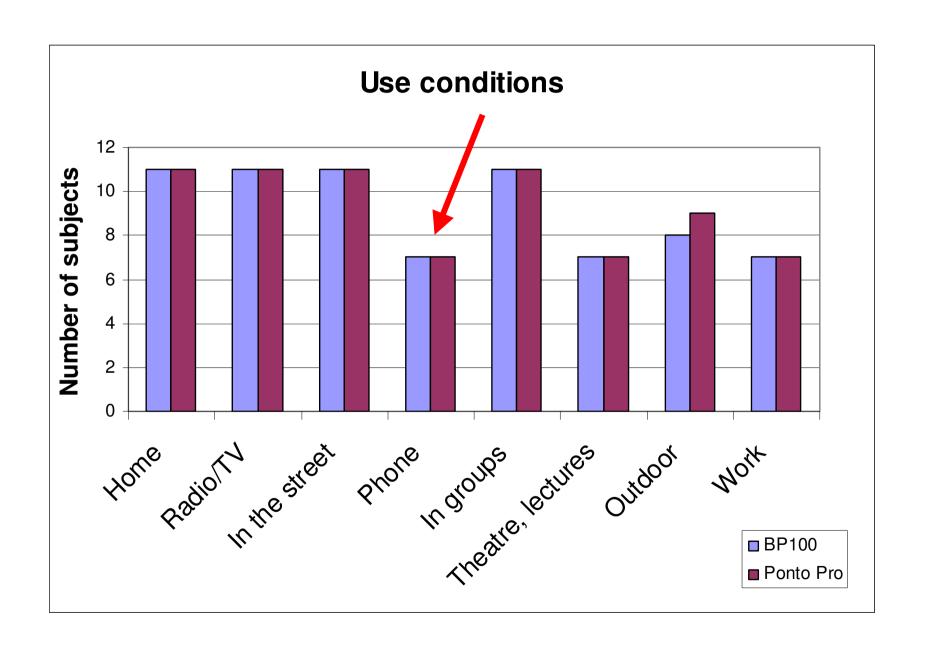
Better ear	Poorer ear
Normal hearing (4)	Severe conductive loss (2)
	Severe mixed loss (1)
	Anacusis (1)*
Mild, conductive hearing loss (1)	Severe mixed loss (1)
Mild, perceptive hearing loss (2)	Severe mixed loss (1)
	Severe perceptive loss (1)
Moderate, conductive hearing loss (1)	Mod, conductive hearing loss (1)
Moderate, mixed hearing loss (4)	Moderate, mixed (1)
	Severe, mixed loss (3)
Total (12)	Total (12)

# Holgers' Score \* (12 Subjects, 13 implants)

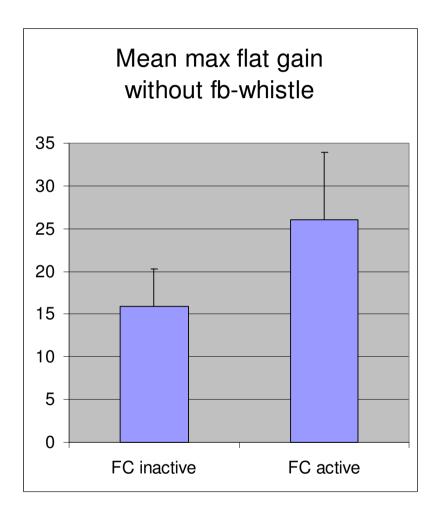
Score	# implants	Description
0	10	No irritation/slightly red < 1mm from implant
1	3	Red < 1 mm from implant
2	0	Red and moist
3	0	Red and moist with granulation tissue
4	0	Extensive soft-tissue reaction resulting in the implant removal

#### **Test**

- Cross over study design
- 6 started with BP100, 6 started with Ponto Pro
- Median observation period for each device: 34 days (range: 25-50 days)
- 9 used both devices for more than 8 hours/day
- 2 used both devices for 4-8 hours/day
- 1 will finish the study later this month

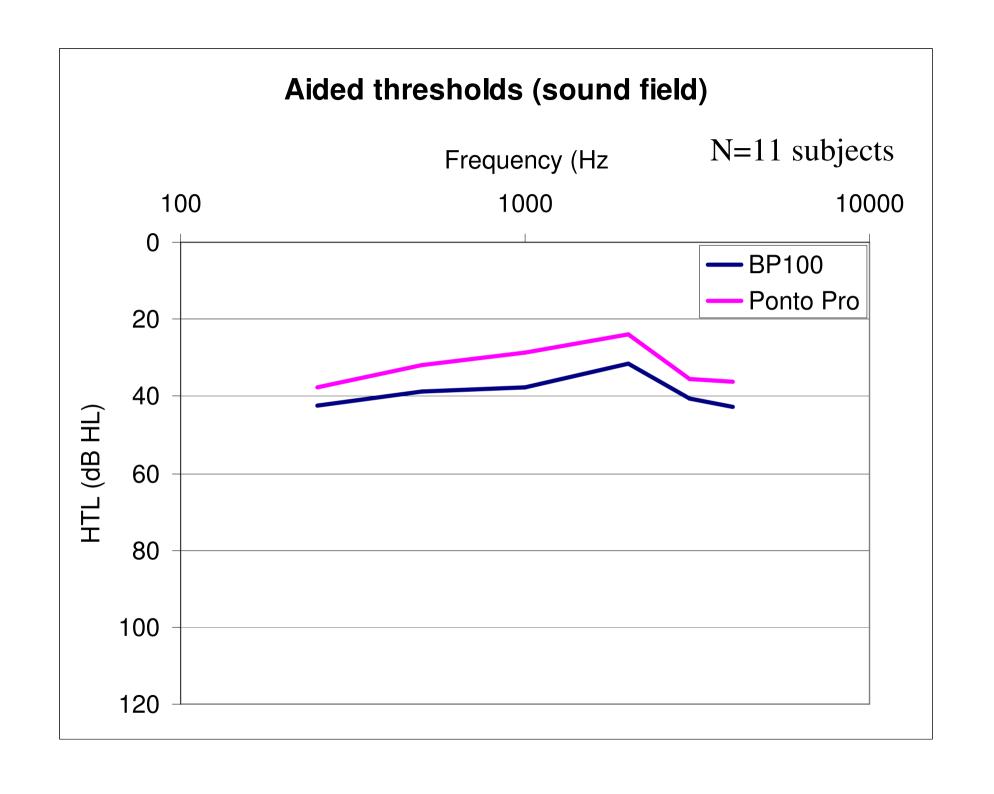


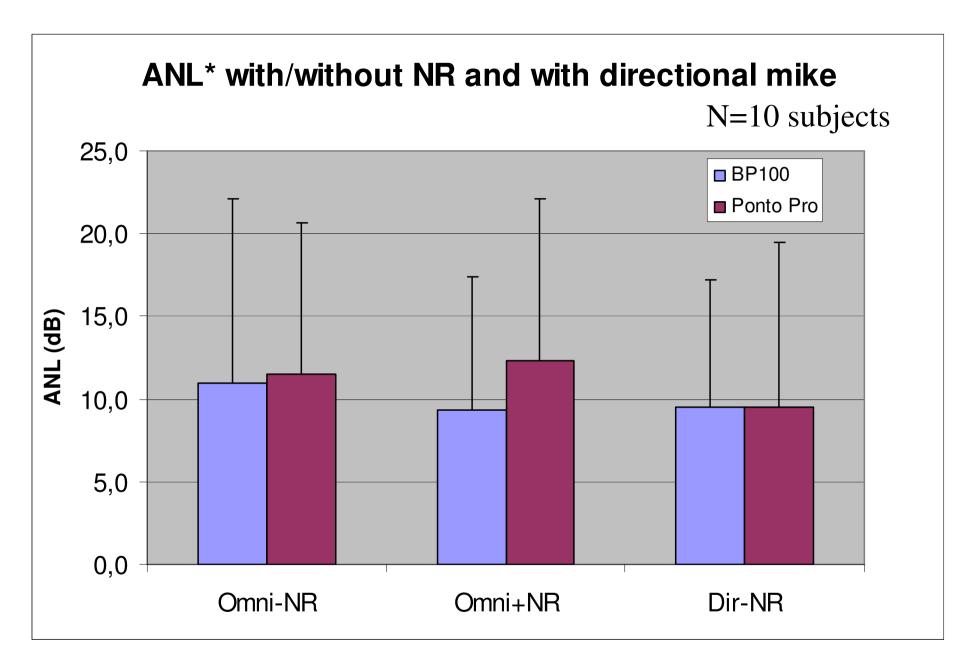
#### Feedback test (BP100, N=11)



Four subjects reported artifacts (during daily life use) created by the feedback canceling system

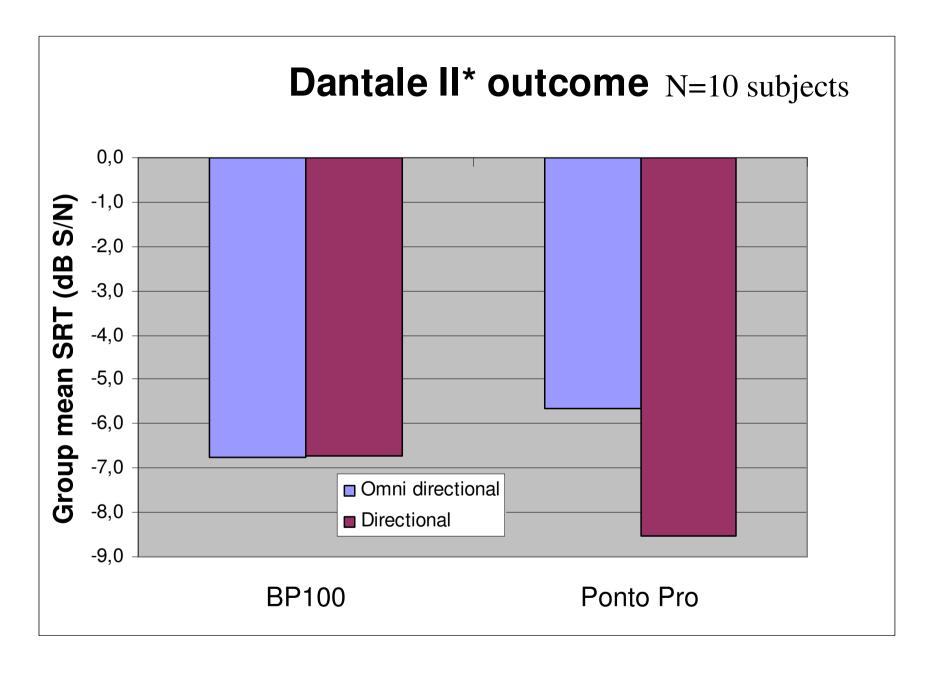
The difference is statistically significant (P = 0.002)

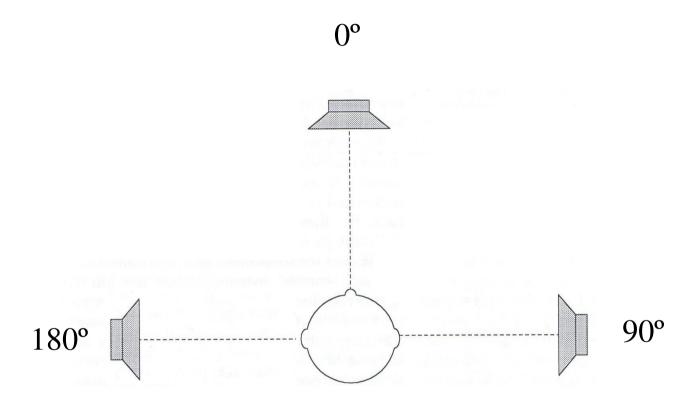


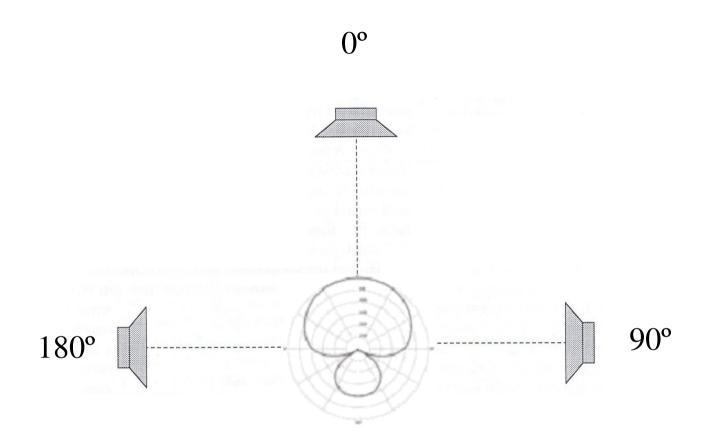


Differences not statistically significant

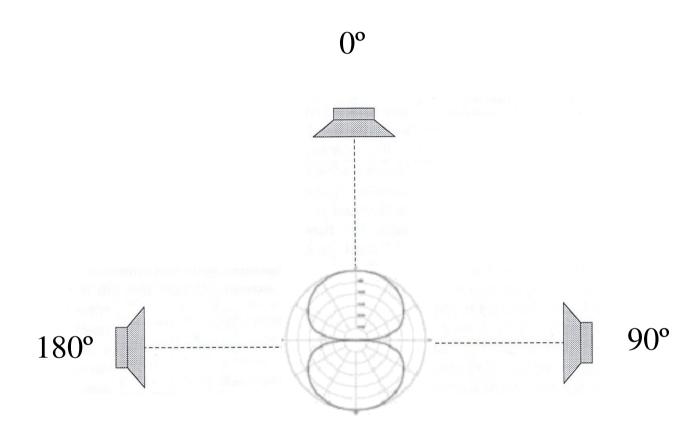
\*) Nabelek et al., 1991



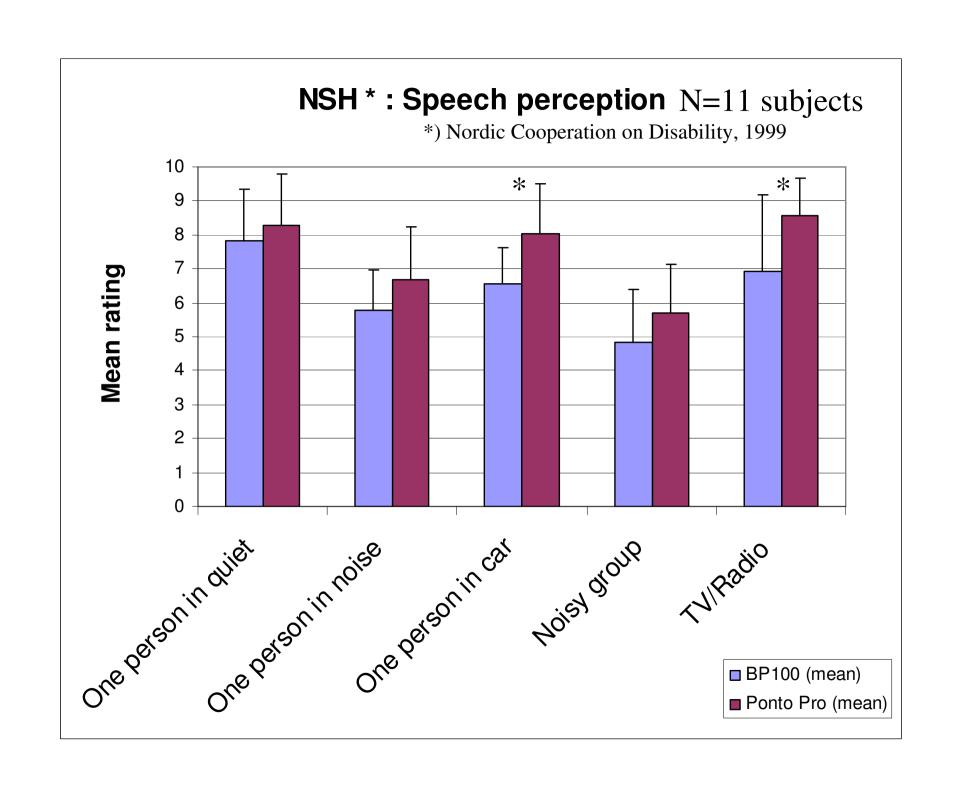


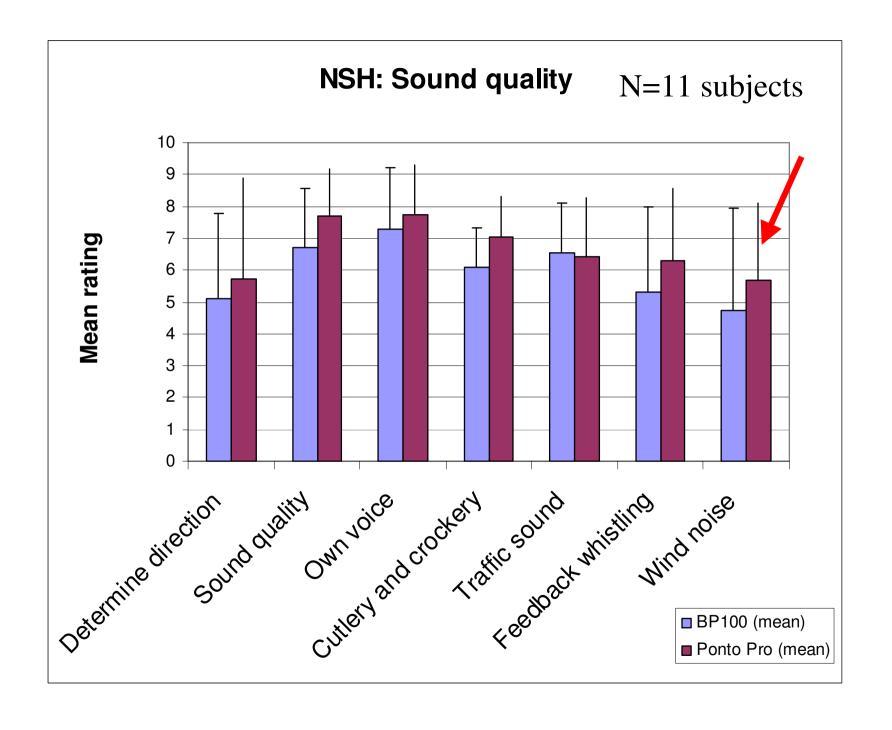


Super cardioid

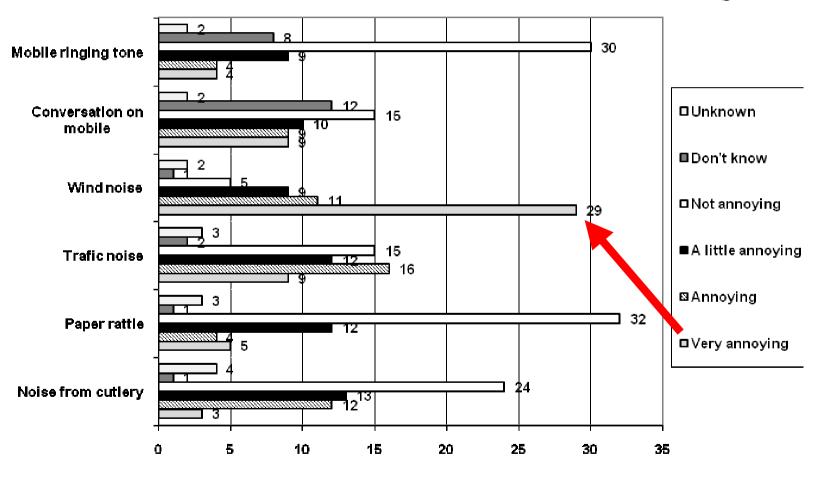


Bi directionel



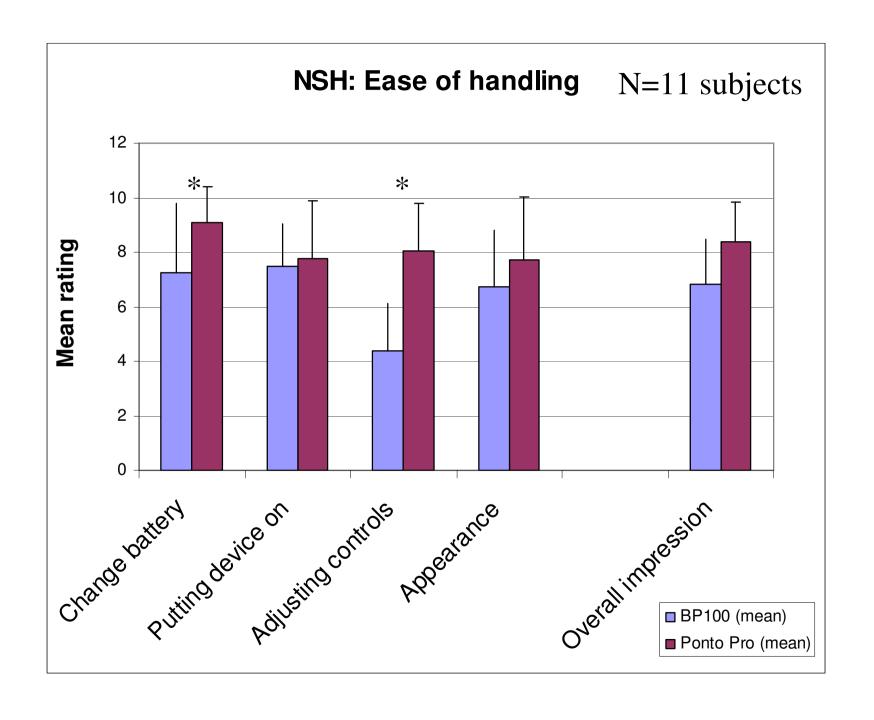


#### Sound inconvenience from surroundings



N = 57 subjects

Rasmussen (2007)



# User preference (N=12)

- 4 subjects selected BP100
- 8 subjects selected Ponto Pro

# User profiles (1)

	BP100	Ponto Pro
Median age	52. 5	53.5
Gender	2F/2M	3F/5M
Opposite conventional aid	0 subjects	2 subjects

# User profiles (2)

BP100		Ponto Pro	
Non use ear (#)	Use ear (#)	Non use ear (#)	Use ear (#)
Normal hearing (1)	Severe, mixed (1)	Normal hearing (3)	Severe, conductive (2)
			Deaf (1)
Mild, perceptive (1)	Severe, mixed (1)	Mild, perceptive (1)	Severe, perceptive (1)
		Moderate, conductive (1)	Moderate, conductive (1)
Moderate, mixed (1)	Moderate, mixed (1)	Moderate, mixed (1)	Severe, mixed (1)
Severe, mixed (1)	Mild, conductive (1)	Severe, mixed (2)	Moderate, mixed (2)
Total (4)	Total (4)	Total (8)	Total (8)

# User comments (1)

Feedback &	Positive	Negative
artefacts	(# of comments)	(# of comments)
BP100	No feedback whistle (2)	Often feedback (4) DFC artefacts (4)
Ponto Pro	Seldom feedback whistle (2)	Too much feedback whistle (2)

# User comments (2)

Handling	Positive	Negative
	(# of comments)	(# of comments)
BP100	Easy to switch on/off (1)	Difficult to handle (10), Battery replacement,
		use of VC, on/off
Ponto Pro	Easy to handle (11) Battery replacement, use of VC	Feels unpleasant on head when pressing mute button (1)

# User comments (3)

Wind noise	Positive	Negative
	(# of comments)	(# of comments)
BP100	No wind noise (1)	Often wind noise (1)
Ponto Pro	Little wind noise (3)	Wind noise (1)

# User comments (4)

Visual	Positive	Negative
appearance	(# of comments)	(# of comments)
BP100		Not nice (2)
		Not separate R/L (1)
Ponto Pro	Nice (3)	
	Separate R/L (1)	

# User comments (5)

Sound	Positive	Negative
quality	(# of comments)	(# of comments)
BP100	Natural sound (1)	Internal noise (2)
	Own voice good (1)	rattling (1), clicks (1)
Ponto Pro	Good sound (3)	Unnatural sound (1)
		Soft sounds annoying (1)

# User comments (6)

Connection	Positive	Negative
to abutment	(# of comments)	(# of comments)
BP100	Well fixed (1)	A little difficult to
	Easy to click on (2)	click on (1)
Ponto Pro	Easy to click on (3)	Coupling causes pain
		(1), poorer fixation (1)
		difficult to click on (2)

# Research questions (1)

- Is user reported and measured speech understanding better using one of the test devices?
  - Ponto Pro gets statistically better median NSH ratings in two situations
    - Talk to one person in car
    - Listen to TV/radio
  - Ponto Pro has statistically better DanTale II results in directional setting
    - Speech from 0°, noise from +/- 90°.
- Is the sound quality perceived as better in one of the test devices?
  - Ponto Pro gets better median NSH ratings (Not statistically significant)

# Research questions (2)

- Is the wind noise perceived as more acceptable in one of the test devices?
  - Ponto Pro gets higher ratings (Not statistically significant)
  - Still relatively low scores with both devices
- Is one of the test devices better than the other regarding feed back whistle?
  - Ponto Pro gets higher ratings (Not statistically significant)

# Research questions (3)

- Is handling easier with one of the devices?
  - Ponto Pro gets higher ratings (Statistically significant)
- Is user preference influenced by different hearing profiles?
  - We see no important differences between the groups that selected BP100 and Ponto Pro